

DAILY SPICES REPORT

4 Sep 2024

- JEERA
- DHANIYA
- TURMERIC



Kedia Stocks & Commodities Research Pvt. Ltd.





NCDEX Future Market Update

Commodity	Expiry	Open	High	Low	Close	% Change
TURMERIC	18-Oct-24	13,528.00	13,528.00	13,086.00	13,432.00	-1.45
TURMERIC	20-Dec-24	14,050.00	14,050.00	13,532.00	13,862.00	-2.30
JEERA	20-Sep-24	26,850.00	26,850.00	25,955.00	26,080.00	-0.69
JEERA	18-Oct-24	25,810.00	26,100.00	25,225.00	25,350.00	-0.67
DHANIYA	20-Sep-24	6,952.00	6,970.00	6,842.00	6,886.00	-1.15
DHANIYA	18-Oct-24	7,120.00	7,140.00	7,020.00	7,062.00	-0.90

Spot Market Update

Commodity	Place	Price	% Chg
Jeera	उंझा	25,978.50	-0.32
Jeera	जोधपुर	28,000.00	0
Dhaniya	गोंडल	6,902.50	0.01
Dhaniya	कोटा	7,263.95	-1.08
Turmeric (Unpolished)	निजामाबाद	13,234.60	-3.01
Turmeric (Farmer Polished)	निजामाबाद	14,113.35	-1.46

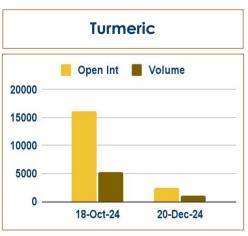
Currency Market Update

Currency	Country	Rates
USDINR	India	83.95
USDCNY	China	7.11
USDBDT	Bangladesh	119.37
USDHKD	Hongkong	7.80
USDMYR	Malaysia	4.35
USDAED	UAE	3.67
EURUSD	Europe	1.11

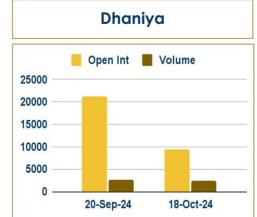
Open Interest Snapshot

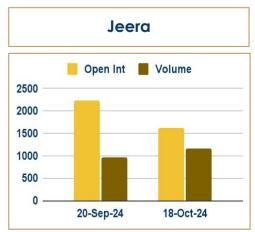
Commodity	Expiry	% Change	% Oi Change	Oi Status
TURMERIC	18-Oct-24	-1.45	-1.10	Long Liquidation
TURMERIC	20-Dec-24	-2.30	7.48	Fresh Selling
JEERA	20-Sep-24	-0.69	0.40	Fresh Selling
JEERA	18-Oct-24	-0.67	8.47	Fresh Selling
DHANIYA	20-Sep-24	-1.15	-3.48	Long Liquidation
DHANIYA	18-Oct-24	-0.90	11.90	Fresh Selling

OI & Volume Chart









Page No. 2











Technical Snapshot



BUY JEERA SEP @ 26000 SL 25600 TGT 26500-26800. NCDEX

Spread JEERA OCT-SEP -730.00

Observations

Jeera trading range for the day is 25400-27200.

Jeera dropped as the expectation of higher production weighed on the prices.

However downside seen limited amid robust domestic and export demand besides tight global supplies.

Turkey anticipates producing 12-15 thousand tons, while Afghanistan's output could double.

In Unjha, a major spot market, the price ended at 25978.5 Rupees dropped by -0.32 percent.

Trading Levels

Commodity	Expiry	Close	R2	R1	PP	\$1	S2
JEERA	20-Sep-24	26,080.00	27200.00	26650.00	26300.00	25750.00	25400.00
JEERA	18-Oct-24	25,350.00	26440.00	25900.00	25560.00	25020.00	24680.00

Disclaimer: http://bit.ly/2ziDavw











Technical Snapshot



BUY DHANIYA SEP @ 6850 SL 6750 TGT 6950-7050. NCDEX

Spread

DHANIYA OCT-SEP

176.00

Observations

Dhaniya trading range for the day is 6772-7028.

Dhaniya prices dropped due to good arrivals

Daily arrival of 40000 bags witnessed in Ramganj mandi and around 20000 to 30000 bags coming in Kota.

Traders are reporting decline in yield highlighting the challenges faced in coriander cultivation


In Gondal, a major spot market, the price ended at 6902.5 Rupees gained by 0.01 percent.

Trading Levels

Commodity	Expiry	Close	R2	R1	PP	\$1	S2
DHANIYA	20-Sep-24	6,886.00	7028.00	6958.00	6900.00	6830.00	6772.00
DHANIYA	18-Oct-24	7,062.00	7194.00	7128.00	7074.00	7008.00	6954.00

Disclaimer: http://bit.ly/2ziDavw









Technical Snapshot



BUY TURMERIC OCT @ 13200 SL 12800 TGT 13700-14000. NCDEX

Spread

430.00

Observations

Turmeric trading range for the day is 12906-13790.

Turmeric dropped on profit booking amid news of increased sowing.

Export opportunities are expected to be further complicated due to anticipated volatility in Bangladesh.

In Indonesia, dry weather has accelerated harvesting, which is currently at peak levels.

In Nizamabad, a major spot market, the price ended at 14113.35 Rupees dropped by -1.46 percent.

Trading Levels

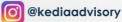
Commodity	Expiry	Close	R2	R1	PP	\$1	\$2
TURMERIC	18-Oct-24	13,432.00	13790.00	13610.00	13348.00	13168.00	12906.00
TURMERIC	20-Dec-24	13,862.00	14332.00	14096.00	13814.00	13578.00	13296.00

Disclaimer: http://bit.ly/2ziDavw

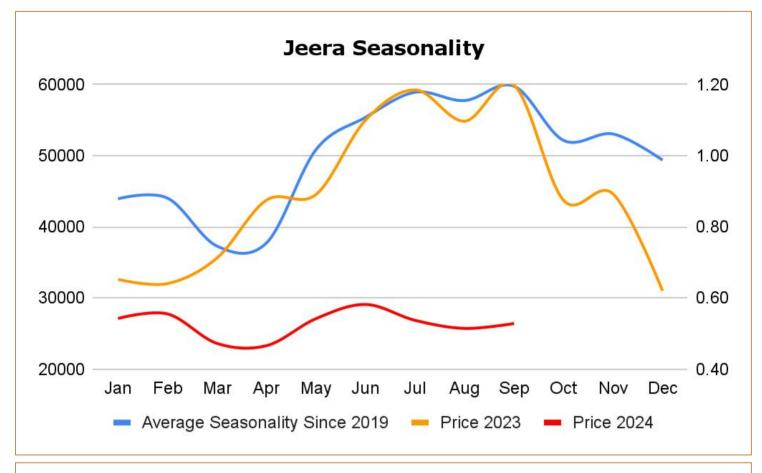


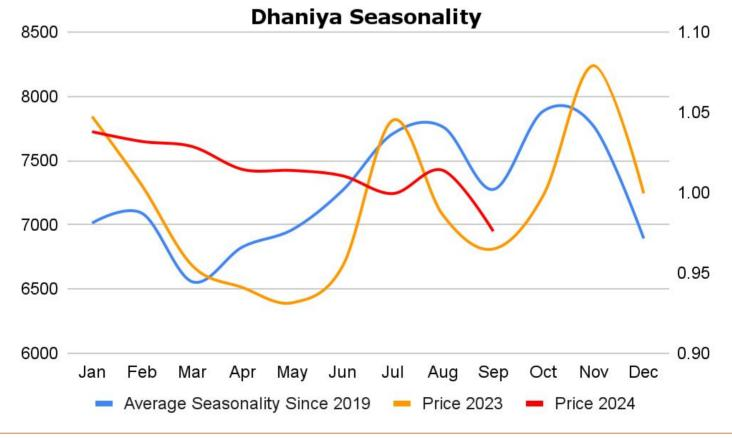








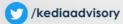




Disclaimer: http://bit.ly/2ziDavw

Page No. 6

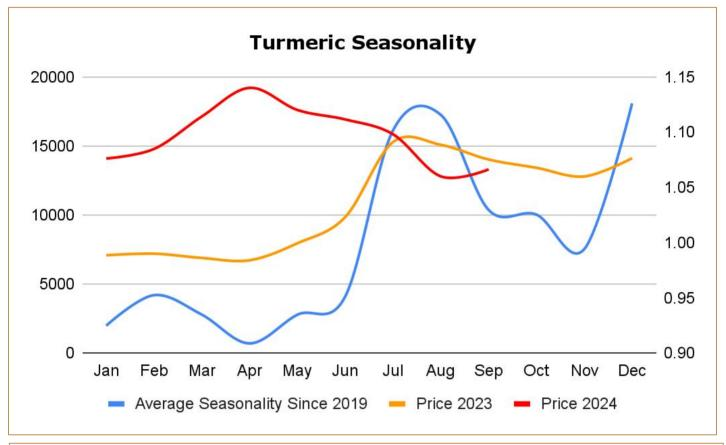


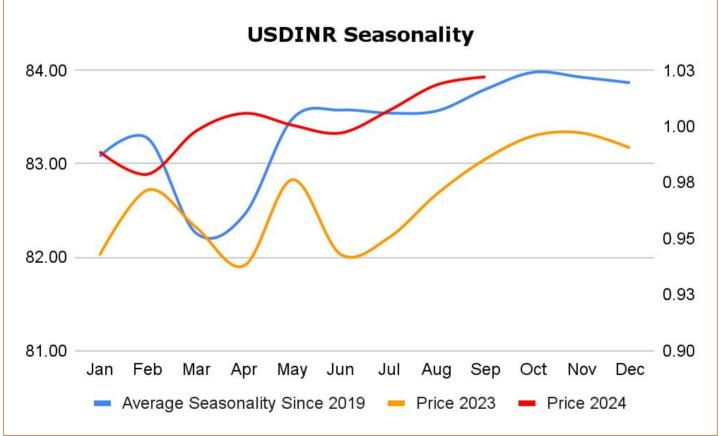












Disclaimer: http://bit.ly/2ziDavw













This Report is prepared and distributed by Kedia Stocks & Commodities Research Pvt Ltd. Our SEBI REGISTRATION NUMBER - INH000006156. for information purposes only. The recommendations, if any, made herein are expressions of views and/or opinions and should not be deemed or construed to be neither advice for the purpose of purchase or sale through KSCRPL nor any solicitation or offering of any investment /trading opportunity. These information/opinions/ views are not meant to serve as a professional investment guide for the readers. No action is solicited based upon the information provided herein. Recipients of this Report should rely on information/data arising out of their own investigations. Readers are advised to seek independent professional advice and arrive at an informed trading/investment decision before executing any trades or making any investments. This Report has been prepared on the basis of publicly available information, internally developed data and other sources believed by KSCRPL to be reliable. KSCRPL or its directors, employees, affiliates or representatives do not assume any responsibility for or warrant the accuracy, completeness, adequacy and reliability of such information/opinions/ views. While due care has been taken to ensure that the disclosures and opinions given are fair and reasonable, none of the directors, employees, affiliates or representatives of KSCRPL shall be liable for any direct, indirect, special, incidental, consequential, punitive or exemplary damages, including lost profits arising in any way whatsoever from the information/opinions/views contained in this Report. The possession, circulation and/or distribution of this Report may be restricted or regulated in certain jurisdictions by appropriate laws. No action has been or will be taken by KSCRPL in any jurisdiction (other than India), where any action for such purpose (s) is required. Accordingly, this Report shall not be possessed, circulated and/ or distributed in any such country or jurisdiction unless such action is in compliance with all applicable laws and regulations of such country or jurisdiction. KSCRPL requires such a recipient to inform himself about and to observe any restrictions at his own expense, without any liability to KSCRPL. Any dispute arising out of this Report shall be subject to the exclusive jurisdiction of the Courts in India.



KEDIA STOCKS & COMMODITIES RESEARCH PVT LTD

Mumbai, India

SEBI REGISTRATION NUMBER - INHO00006156

For more details, please contact: +91 93234 06035 / 96195 51022

Email: info@kediaadvisory.com